

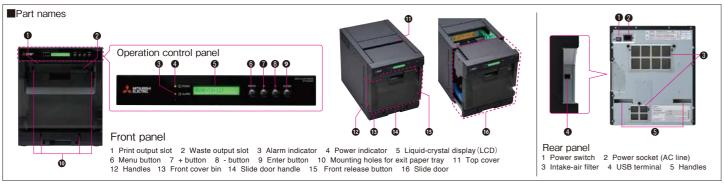
8" duplex printer **CP-W5000DW**

High-speed printing ■ Large paper capacity Multiple print sizes User-friendly ■ High-quality print

■CP-W5000DW Specifications

CP-W5000DW Spe	:CIIICations		
Model		CP-W5000DW	
Printer type		Double-sided/Single-sided printing	
Printing method		Dye sublimation thermal transfer line print 3-color faces progressive printing (yellow, magenta, and cyan) and surface lamination	
Gradations		256 (8-bit) for each color	
Print finish		Glossy/Matte	
Print resolution		300 x 300DPI	
Paper capacity		Maximum 250 prints (203 x 305mm / 8 x 12")	
Printing time*1*2 (double-sided)	203 x 305mm (8 x12")	Approx. 83.9sec	
	203 x 254mm (8 x10")	Approx. 75.4sec	
	203 x 203mm (8 x 8")	Approx. 69.4sec	
	178 x 127mm (7 x 5")	Approx. 39.4sec	
	152 x 102mm (6 x 4")	Approx. 30.3sec	
Interface		Hi-speed USB(Ver.2.0)	
Driver software		Windows® 7/8 (32-bit and 64-bit)*3	
Buffer size		128MB	
Dimensions (W x D x H)	(excluding paper tray)	Approx. 342 x 509 x 402mm (13.5 x 20.0 x 15.8")	
Difficiations (W X D X H)	(including paper tray)	Approx. 342 x 795 x 402mm (13.5 x 31.3 x 15.8")	
Weight	(excluding accessories)	Approx. 29kg (64lbs)	
Power supply		100-240VAC 50/60Hz	
Power consumption		5.5 - 2.4A	
Accessories		Power cords (for 120V and 230V), ink cassette (1), paper flanges (1 set), exit paper tray (1), bracket for exit paper tray (1), exit waste bin (1), CD-ROM (1), quick setup guide (1)	

- As of September 2014, excluding data transfer time. Maximum speed continuous printing.
- *2 In-house investigation
 *3 Microsoft and Windows® are the trademarks of Microsoft Corporation in the U.S.A. and other countries



■Consumable parts

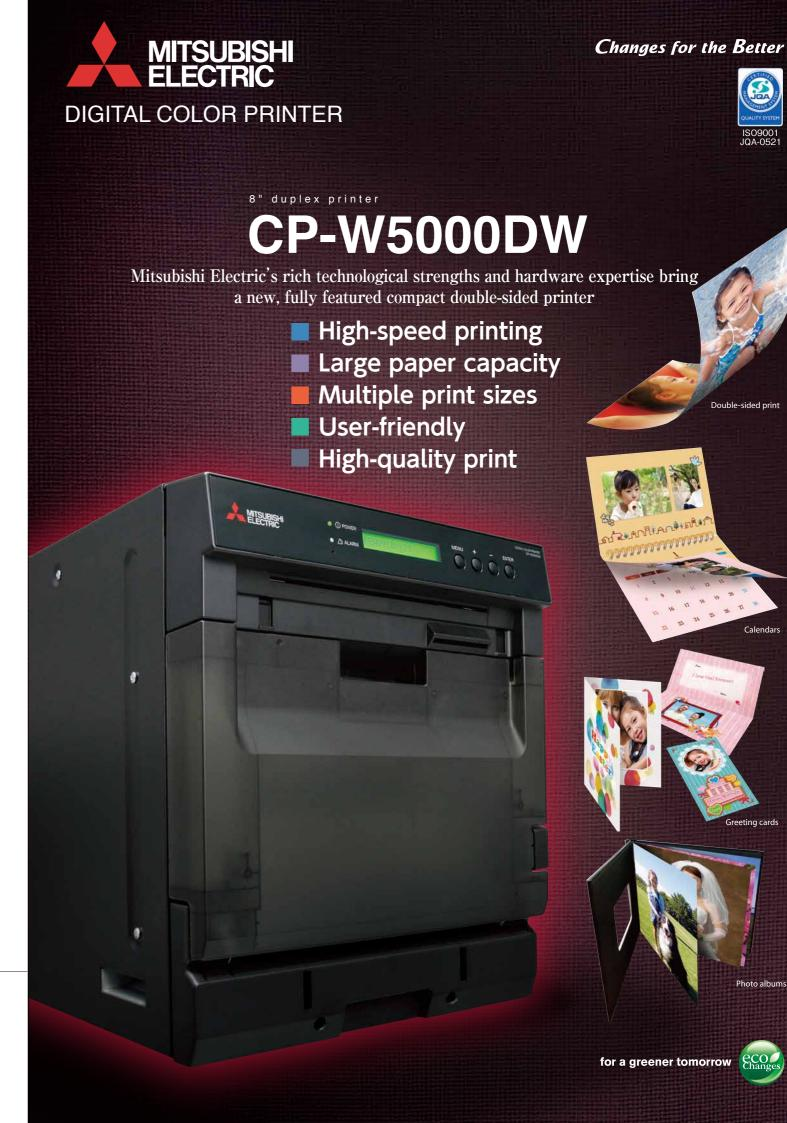


	Contents
CK5000	1 paper roll/box (Maximum 250 sheets : 8x12" size)
PK5812	2 ink ribbons/box (250 duplex prints, 500 simplex prints : 8x12" size)



Eco Changes is the Mitsubishi Electric Group's environmental statement, and expresses the Group's stance on environmental management. Through a wide range of businesses, we are helping contribute to the realization of a

MITSUBISHI ELECTRIC CORPORATION



duplex printer

Abundant features yet compact. A printing workhorse on a desktop.

While being compact, the CP-W5000DW offers speed, large paper capacity and multiple print sizes. It comes with Mitsubishi Electric's one-of-a-kind paper path switching method, never before seen in a small-size duplex machine.

The CP-W5000DW is budget-friendly too.





Double-sided print

With a footprint of only 0.18m2 (1.88ft2) the duplex printer is compact. The paper tray is designed to placement flexibility; enabing the user to maximize allow workspace/store layout.

High-speed printing Approx. 75.4sec

8x10" dual-side printing in 75.4 seconds.* 8X12" dual-side printing in 83.9 seconds.*

Large quantity processing at high speed reduces the amount of operator intervention. *In-house investigation

*2 ink ribbons are required

Large paper capacity

Though designed for desktop use and compact, the CP-W5000DW can print up to 250 (dual-sided)* 8x12 sheets from a single roll of paper. This saves operating time and effort, and improves productivity.

250

Multiple print sizes

The CP-W5000DW provides dual-sided printing of multiple print sizes to cover a diverse range of on-demand photo finishing needs.


P	aper size	(inch / mm)
	8 × 12"	203 × 305
3	8 × 11.7"	203 × 297
3	8 × 11"	203 × 279
)	8 × 10"	203 × 254
•	8 × 8"	203 × 203
•	8 × 6"	203 × 152 *
7	8 × 4"	203 × 102 **
3	7 × 5"	178 × 127 *
)	6.8 × 9.6"	173 × 244
	6.8 × 4.8"	173 × 122 *
D	6 × 12"	152 × 305
2 3	6 × 6"	152 × 152 *
3	6 × 4"	152 × 102 **

Built-in vertical and horizontal cutters 4"~12" **-6**" The vertical and horizontal cutters can be set to 10 different positions, producing 13 different print sizes. This provides the flexibility of multiple print-size options from just one printer, thereby

User-friendly

Easy operation

User-friendly front panel display and operation buttons allow you to easily check the status of the printer, remaining media, user notifications, etc.



PRINTING SIDE A PAPER LEFT: 76% Printing on A side

offering maximum return with minimum investment.

Easy paper loading

The paper can be easily changed without any complex operations. A blue lamp lights up next to the paper roll when paper is properly loaded/installed and ready for use.







move the front panel door



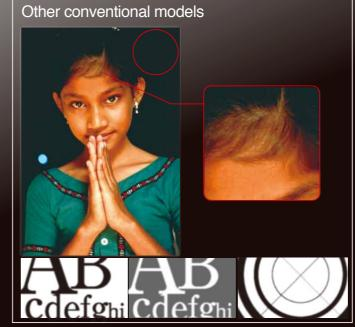
3. The lamp turns on when the paper is set. Close the front panel door.



Move the built-in longitudinal cutter to four positions.

High-quality print

Much deeper black than before. The deep black color enables fine prints with depth.





Prints photos with remarkable clarity, vivid colors and highquality finish.

Remarkable black level provides



Clearer prints with no blurring even in fine lines and details. No deterioration or compromise of

